

Capital Market Day May 29, 2013

Joachim Hallengren Business Area President NCC Housing

May 29, 2013 NCC AB Glienicke Sonnengarten, Germany



NCC Housing 2012

- Net sales SEK 8,612 M
- Operating profit SEK 835 M
- Average number of employees 1,002
- Capital employed SEK 9,977 M





NCC Housing has two types of customers





Housing portfolio trend for Q1 2013

	For private individuals		For investors		Total	
Number	Mar 31, 2013	Dec 31, 2012	Mar 31, 2013	Dec 31, 2012	Mar 31, 2013	Dec 31, 2012
Ongoing production	4,464	4,391	1,213	1,377	5,677	5,768
Sales rate, %	49	43	98	96	59	56
Completion rate, %	50	47	39	40	48	45





Started and sold housing units for private individuals (rolling 12 months)





Market presence

- Target of at least 7,000 housing units in ongoing production
- Underlying demand in our markets
- Strong portfolio of development rights





Active throughout the value chain

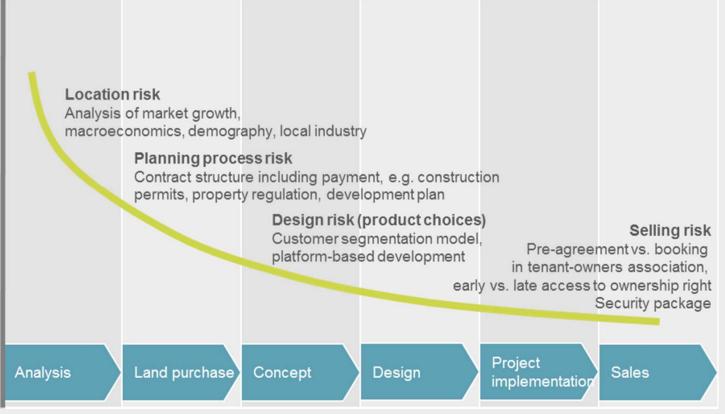


May 29, 2013 NCC AB



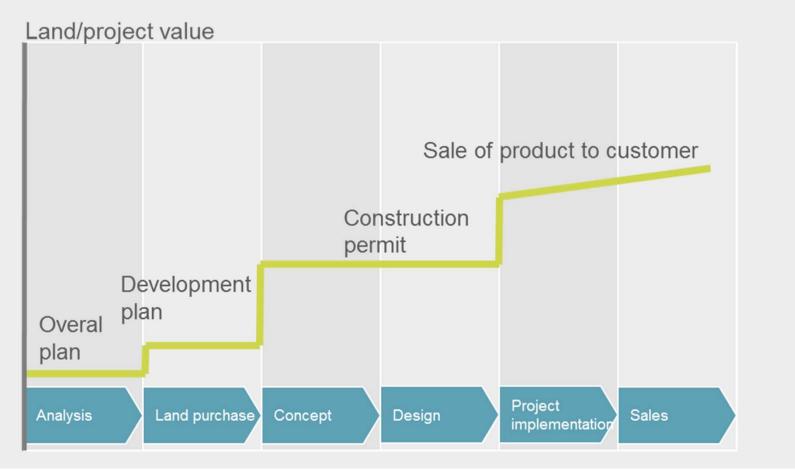
Risk management in residential development

Remaining risks in the project





Value- creation in housing development






Strategic focus areas

Housing Inc.

- Customer
- People & Organization
- Financial Performance
- Awareness
- Sustainability



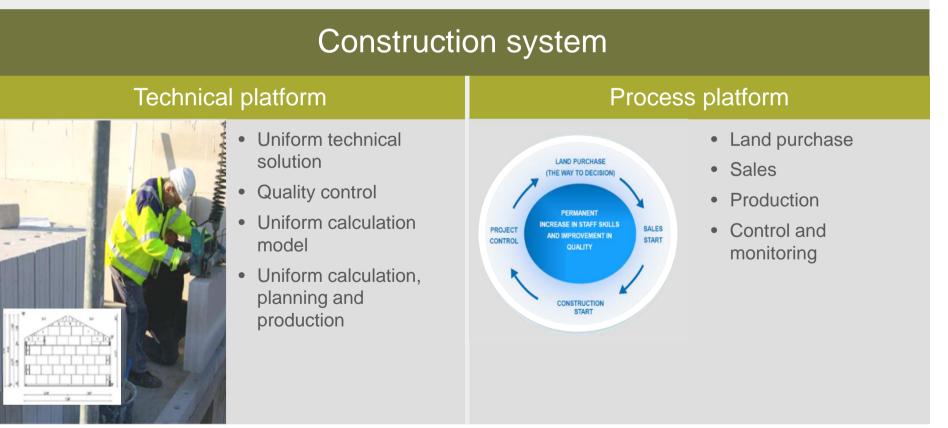


Germany – Construction systems are our passion





We will use construction systems in all our projects





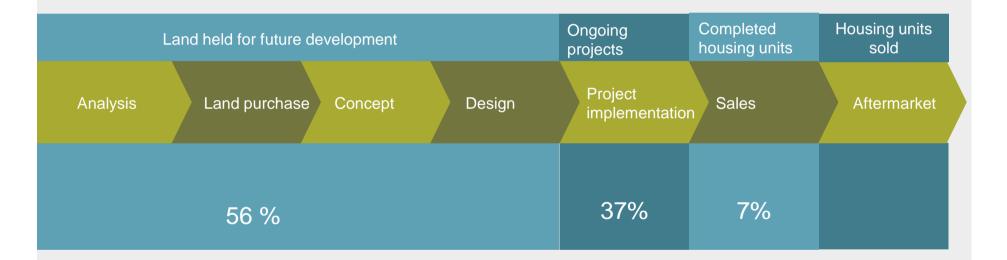
Sustainable development – *housing examples*

- Energy-efficient housing at least 20 percent lower energy consumption than the norm (Sweden)
- Environmental certification of housing (Nordic Swan eco-labeled, Environmental building, etc.)
- Passive building
- Green Living training buyers of housing units to reduce energy consumption





Capital allocation



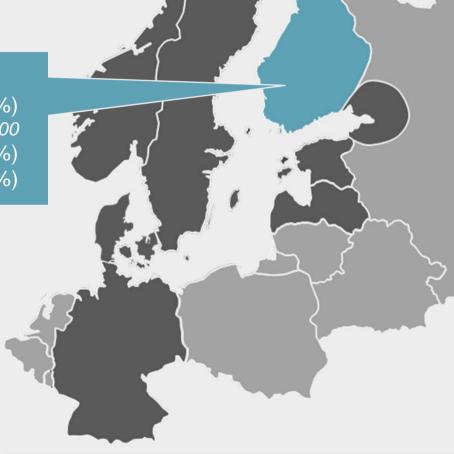


NCC Housing's markets Q1 2013

Finland

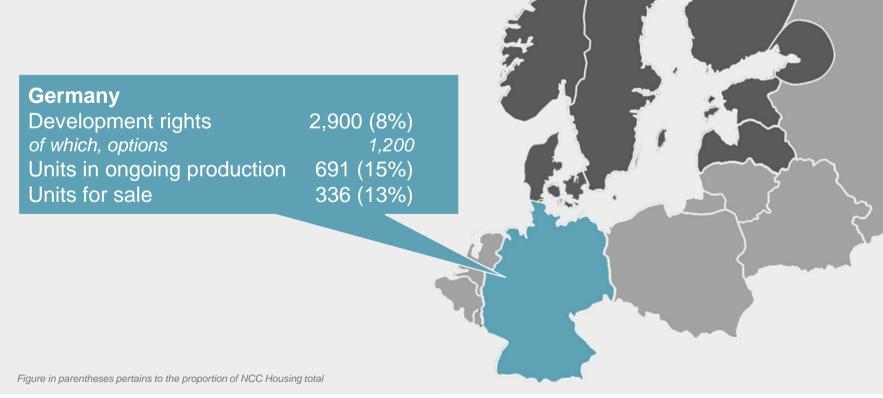
Development rights	9,50
of which, options	
Units in ongoing production	75
Units for sale	46

9,500 (27%) *6,100* 759 (17%) 467 (18%)





NCC Housing's markets *Q1 2013*





NCC Housing's markets *Q1 2013*

Sweden

Development rights of which, options Units in ongoing production 1,185 (27%) Units for sale

12,700 (36%) 3,300 713 (27%)



NCC Housing's markets

Norway

Development rights1,400 (4%)of which, options500Units in ongoing production262 (6%)Units for sale118 (4%)



NCC Housing's markets Q1 2013

Denmark	
Development rights	1,400 (4%)
of which, options	0
Units in ongoing productio	n 172 (4%)
Units for sale	157 (6%)





NCC Housing's markets *Q1 2013* St. Petersburg Development rights 4,700 (13%) of which, options OUnits in ongoing production 1,287 (29%) Units for sale 698 (27%) Figure in parentheses pertains to the proportion of NCC Housing total



NCC Housing's markets Q1 2013

Baltic countries	
Development rights	2,300 (7%)
of which, options	0
Units in ongoing production	108 (2%)
Units for sale	138 (5%)









Basic data – Swedish Krona

- Land 3.9 hectares
- 14 buildings (9-14 stories)
- 890 apartments ~ 60,000 m²
- Commercial space ~ 2,800 m²
- Garage (396 spots)
- Daycare for 60 children
- 5 phases
- Project schedule 2010-2015

